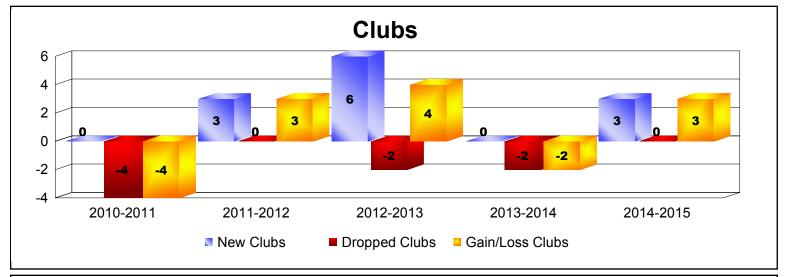
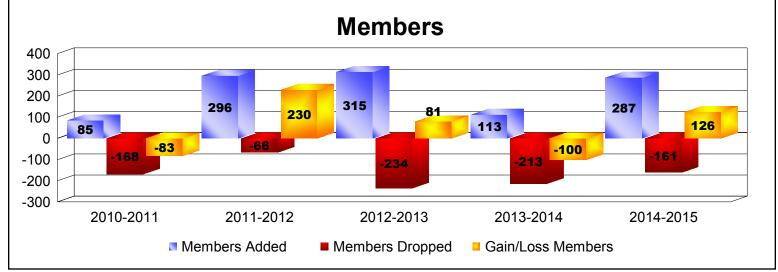
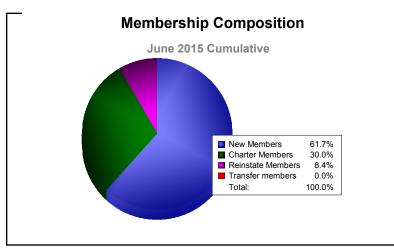
District D 6

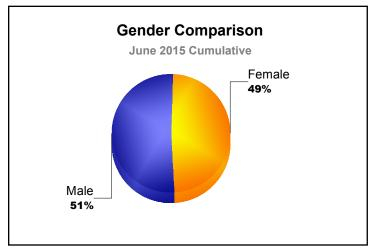
As of June 2015 Cumulative

| Year | New Clubs | Dropped Clubs | Gain/ Loss Clubs | New Members | Charter Members | Reinstate Members | Transfer Members | Total Member Added | Total Members Dropped | Gain/ Loss Members |
|-----------|--------------|------------------|------------------------|----------------|--------------------|----------------------|---------------------|--------------------------|-----------------------------|--------------------------|
| 2010-2011 | 0 | -4 | -4 | 38 | 0 | 47 | 0 | 85 | -168 | -83 |
| 2011-2012 | 3 | 0 | 3 | 138 | 85 | 70 | 3 | 296 | -66 | 230 |
| 2012-2013 | 6 | -2 | 4 | 65 | 178 | 66 | 6 | 315 | -234 | 81 |
| 2013-2014 | 0 | -2 | -2 | 106 | 4 | 3 | 0 | 113 | -213 | -100 |
| 2014-2015 | 3 | 0 | 3 | 177 | 86 | 24 | 0 | 287 | -161 | 126 |
| Average | 2 | -2 | 1 | 105 | 71 | 42 | 2 | 219 | -168 | 51 |









MBR0065 Page 1 of 1 7/23/2015 9:12:34AM